
The Ultimate Guide to Playing Your First Songs and Memorizing the Fretboard in Record Time

Welcome, aspiring guitarists! Embark on a captivating journey as we guide you through the fundamentals of guitar playing, empowering you to strum your first melodies and conquer the fretboard with ease. This comprehensive guide will equip you with the knowledge and techniques to unlock your musical dreams in a matter of days.



Guitar Practice: The Ultimate Guide to Play Your First Songs and Memorize The Fretboard in a Few Days. Learn The Basic Theory to Read Tabs, Use The Best Techniques For Fingers Exercises and Chords

by Leonard Mayer

🚖 🚖 🚖 🌟 4.5 out of 5		
Language	: English	
File size	: 4919 KB	
Text-to-Speech	: Enabled	
Screen Reader	: Supported	
Enhanced typesetti	ng: Enabled	
Word Wise	: Enabled	
Print length	: 182 pages	
Lending	: Enabled	



Chapter 1: Getting Started with the Guitar

Choosing Your Guitar

The first step to your musical adventure is selecting the right guitar. Whether you prefer the classic acoustic or the electric's versatility, choose one that fits your size, style, and budget. Don't hesitate to seek guidance from an experienced musician or guitar shop personnel.

Basic Guitar Anatomy

Familiarize yourself with the guitar's anatomy. Identify the body, neck, strings, and fretboard. Understanding these components will lay the foundation for your future fretboard mastery.

Tuning Your Guitar

A well-tuned guitar is essential for playing harmonious melodies. Use a guitar tuner or an online tuning app to adjust the strings to the standard tuning: E, A, D, G, B, e.

Chapter 2: Chords: The Building Blocks of Music

Open Chords

Start your chord journey with open chords, where some strings remain open while others are fretted. Master the G, C, and D chords – the gateway to countless songs.

Barre Chords

As you progress, introduce barre chords, where your index finger barres multiple strings across the fretboard. Start with the E minor barre chord and gradually expand your repertoire.

Strumming Patterns

Bring your chords to life with strumming patterns. Begin with the basic down-up strum and experiment with variations like the 16th-note strum or the strumming arpeggio.

Chapter 3: The Fretboard: A Map to Your Melodies

Fretboard Layout

The fretboard is the guitarist's playground. Learn its layout, with frets dividing the strings into half-steps or whole-steps, creating a chromatic scale.

Memorizing the Fretboard

Conquering the fretboard requires dedication and repetition. Utilize mnemonic devices, such as the "Every Good Boy Deserves Fudge" phrase to remember the string names. Practice regularly using scales and finger exercises.

Chapter 4: Your First Songs

"Smoke on the Water" by Deep Purple

This iconic riff is an excellent starting point for beginners. Master the G, C, and D chords with a basic down-up strum and you're ready to rock!

"Stand by Me" by Ben E. King

A classic with a heartfelt melody, "Stand by Me" showcases the C, Am, F, and G chords. Practice the strumming pattern and fingerpicking technique for a soulful rendition.

"Bad Moon Rising" by Creedence Clearwater Revival

This upbeat song features the G, C, and D chords with a distinctive strumming pattern. Perfect for practicing your timing and strumming coordination.

Chapter 5: Advanced Techniques

Scales and Finger Exercises

Elevate your playing with scales and finger exercises. Begin with the C major scale and gradually introduce more complex scales to enhance your dexterity and expand your musical vocabulary.


Soloing

Unlock your creative expression through soloing. Learn basic soloing techniques, such as bending, vibrato, and slides, to add embellishments and create your own melodies.

Music Theory

Understanding music theory provides a solid foundation for your musical journey. Grasp concepts like rhythm, harmony, and chord progressions to enhance your songwriting and improvisation skills.

Congratulations, aspiring guitarists! You have embarked on a musical odyssey, mastering the basics of playing your first songs and conquering the fretboard. Remember, practice is the key to progress. Keep your guitar close, dedicate yourself to consistent practice, and the melodies will flow effortlessly from your fingertips. Embrace the joy of music, explore different genres, and let your guitar be your voice. The world of music awaits your creations – rock on!



Guitar Practice: The Ultimate Guide to Play Your First Songs and Memorize The Fretboard in a Few Days. Learn The Basic Theory to Read Tabs, Use The Best Techniques For Fingers Exercises and Chords

by Leonard Mayer


🚖 🚖 🚖 🚖 4.5 out of 5		
Language	;	English
File size	;	4919 KB
Text-to-Speech	;	Enabled
Screen Reader	;	Supported
Enhanced typesetting	:	Enabled
Word Wise	;	Enabled
Print length	;	182 pages
Lending	;	Enabled





How to Get a Woman to Pay for You: A Comprehensive Guide to Strategies, Considerations, and Success

In the modern dating landscape, navigating financial dynamics can be a delicate subject. However, with careful consideration and open communication,...



Principles and Theory for Data Mining and Machine Learning by Springer

Data mining and machine learning are two of the most important and rapidly growing fields in computer science today. They are used in a wide variety of applications, from...